More Sophisticated Behaviour

Technical Support System V2.0





Produced Dr. Siobhán Drohan

by: Mr. Colm Dunphy

Mr. Diarmuid O'Connor

Dr. Frank Walsh





- 2. Technical Support System V2
 - Overview of the System
 - Responder class
 - Random

Three Classes



InputReader

Fields

input

Methods

SupportSystem

InputReader()

InputReader

getInput()

Welcome to the DodgySoft Technical Support System. Please tell us about your problem. We will assist you with any problem you might have. Please type 'bye' to exit our system. > my computer is broken That sounds interesting. Tell me more... > really broken That sounds interesting. Tell me more... > help me That sounds interesting. Tell me more... > pleaseeeeee That sounds interesting. Tell me more... > BETY That sounds interesting. Tell me more... > BETY That sounds interesting. Tell me more...

Responder

Fields

Methods

- generateResponse()
- Responder()

SupportSystem

Private Fields

- reader
- responder

Methods

- SupportSystem()
- main()
- start()
- printWelcome()
- printGoodbye()

1. Recap: Technical Support System V1

- 2. Technical Support System V2
 - Overview of the System
 - Responder class
 - Random

Technical Support System V2



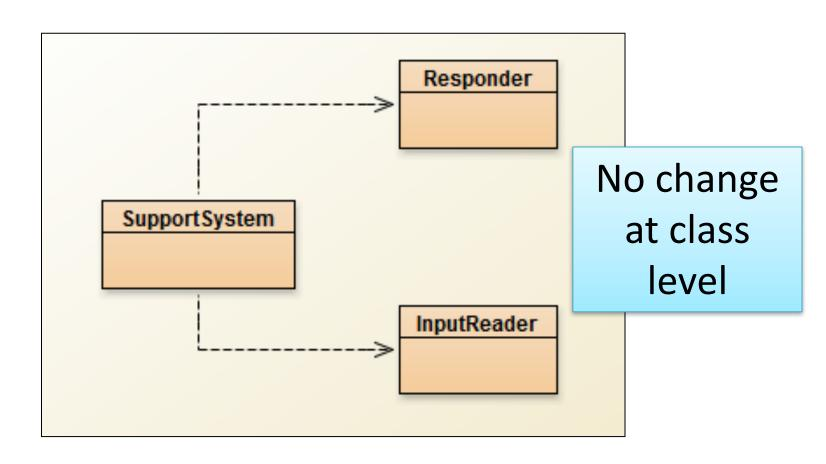
- A console based, textual dialog system.
- The system provides a <u>random</u> response from a list of pre-defined responses
 - "That sounds interesting. Tell me more..."
 - "I need a bit more information on that."
 - "Have you checked that you do not have a dll conflict?"
 - "That is explained in the manual. Have you read the manual?"
 - "That's not a bug, it's a feature!"
 - "Could you elaborate on that?"
 - etc

Technical Support System V2

Sample

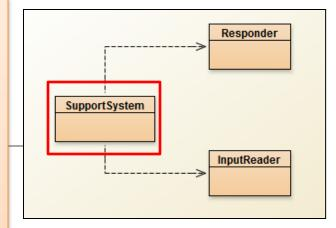
```
Welcome to the DodgySoft Technical Support System.
Please tell us about your problem. We will assist you
with any problem you might have. Please type 'bye'
to exit our system.
> my computer is broken
No other customer has ever complained about this before.
What is your system configuration?
> windows
That sounds odd. Could you describe that problem in more detail?
> it won't boot up
That sounds odd. Could you describe that problem in more detail?
> I get the blue screen of death
I need a bit more information on that.
> it's blue
That sounds interesting. Tell me more...
> really blue
That's not a bug, it's a feature!
>
```

Class Diagram V2

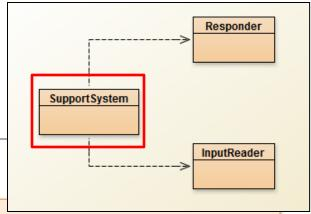


```
import java.util.Scanner;
                                                                           Responder
public class InputReader{
                                                            SupportSystem
  Scanner input;
                                                                           InputReader
  public InputReader(){
    input = new Scanner(System.in);
  * Read a line of text from the console and return it as a String.
                                                                 No change
  * @return A String typed by the user.
                                                                in this class
  public String getInput() {
     System.out.print(">");  // print prompt
     String inputLine = input.nextLine().trim().toLowerCase();
     return inputLine;
```

```
public class SupportSystem{
  private InputReader reader;
  private Responder responder;
  public SupportSystem() {
     reader = new InputReader();
     responder = new Responder();
  public static void main(String[] argvs){
     SupportSystem app = new SupportSystem();
     app.start();
  public void start(){
     printWelcome();
     String input = reader.getInput();
     while(! input.startsWith("bye")) {
        String response = responder.generateResponse();
        System.out.println(response);
        input = reader.getInput();
     printGoodbye();
```



No change in this class



```
private void printWelcome(){
    System.out.println("Welcome to the DodgySoft Technical Support System.");
    System.out.println();
    System.out.println("Please tell us about your problem. We will assist you");
    System.out.println("with any problem you might have. Please type 'bye'");
    System.out.println("to exit our system.");
}

No change

private void printGoodbye(){
    System.out.println("Nice talking to you. Bye...");
}
```

1. Recap: Technical Support System V1

- 2. Technical Support System V2
 - Overview of the System
 - Responder class
 - Random

This class <u>will</u> change - to generate a random response

```
SupportSystem InputReader
```

```
//V1 code
public class Responder{
  * Construct a Responder - nothing to do
  public Responder(){
  * Generate a response.
  * @return A string that should be displayed as the response
  public String generateResponse(){
     return "That sounds interesting. Tell me more...";
```

Repository of Responses

- Instead of responding with:
 - "That sounds interesting. Tell me more...";



- We would like to respond with a <u>random</u> response from a repository of responses
 - "That sounds interesting. Tell me more..."
 - "I need a bit more information on that."
 - "Have you checked that you do not have a dll conflict?"
 - "That is explained in the manual. Have you read the manual?"
 - "That's not a bug, it's a feature!"
 - "Could you elaborate on that?"
 - etc.

repository

But how do we randomise the selection of a response?

1. Recap: Technical Support System V1

- 2. Technical Support System V2
 - Overview of the System
 - Responder class
 - Random

Using Random

The library class Random
 can be used to generate random numbers

```
import java.util.Random; // import the library class
...
Random randomGenerator = new Random(); // declare & init variable
...
//random int number (no upper or lower bound)
int index1 = randomGenerator.nextInt();

//random number between 0 (inclusive) and 100 (exclusive)
int index2 = randomGenerator.nextInt(100);
```

```
import java.util.ArrayList;
                                                                               Responder
public class Responder{
                                                        V2.0 Responder...changes
  private ArrayList<String> responses;
  public Responder()
                                                 The Responder class declares a private
    responses = new ArrayList<String>();
                                                  ArrayList of Strings called responses,
    fillResponses();
                                                 which is initialised in the constructor.
                                                      This is used by fillResponses()
  private void fillResponses() {
                                                 to create the repository of responses.
    responses.add("That sounds odd. Could you
    responses.add("No other customer has ever complained about this before. \n" +
                   "What is your system configuration?");
    responses.add("That sounds interesting. Tell me more...");
    responses.add("I need a bit more information on that.");
    responses.add("Have you checked that you do not have a dll conflict?");
    responses.add("That is explained in the manual. Have you read the manual?");
    responses.add("Your description is a bit wishy-washy. Have you got an expert\n" +
                   "there with you who could describe this more precisely?");
    responses.add("That's not a bug, it's a feature!");
    responses.add("Could you elaborate on that?");
```

```
Responder
import java.util.ArrayList;
import java.util.Random;
                                                           SupportSystem
public class Responder{
                                                                         InputReader
   private Random randomGenerator; // declare
  private ArrayList<String> responses;
  public Responder()
         randomGenerator = new Random(); // init
        responses = new ArrayList<String>();
                                                  V2.0 Responder changes...
        fillResponses();
                                                to return a random response
                                               from a repository of responses.
   public String generateResponse() {
        // Pick a random number between 0 (inclusive) and the size
        // of the ArrayList (exclusive).
        int index = randomGenerator.nextInt(responses.size()); // repo size
        return responses.get(index);
```

Any Questions?

